

STEEL TUBES PVT. LTD.








\*Data updated up to FY23-24



#### **Our Founders Vision**



66

# Sambhy Steel is advancing boldly, driven by our commitment to innovation and excellence.

As we expand our capabilities and embrace cutting-edge technologies, our growth transcends physical boundaries, empowering communities and fueling India's ambitions.

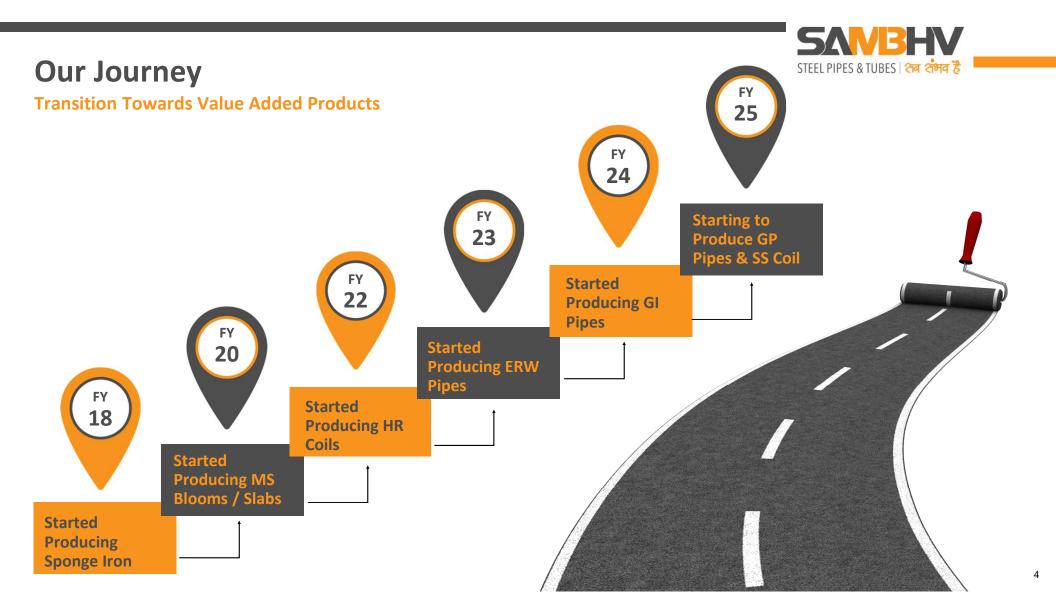
Each stride in our journey is not just about enhancing our production but about realizing the dreams of millions.

By forging durable, innovative steel pipes and tubes, we are not just building infrastructure; we are laying the foundation for a brighter, sustainable future.

At Sambhv, we grow to serve, lead and inspire all our stakeholders to believe...









#### **Our Journey**

**Strong track record of consistent performance** 

#### **Turnover**

FY'24\*

~1287 Crores

**7X** 

vs. FY'19

#### **EBITDA**

FY'24\*

~164 Crores

**9X** 

vs. FY'19

#### **PAT**

FY'24\*

~83 Crores

**14X** 

vs. FY'19

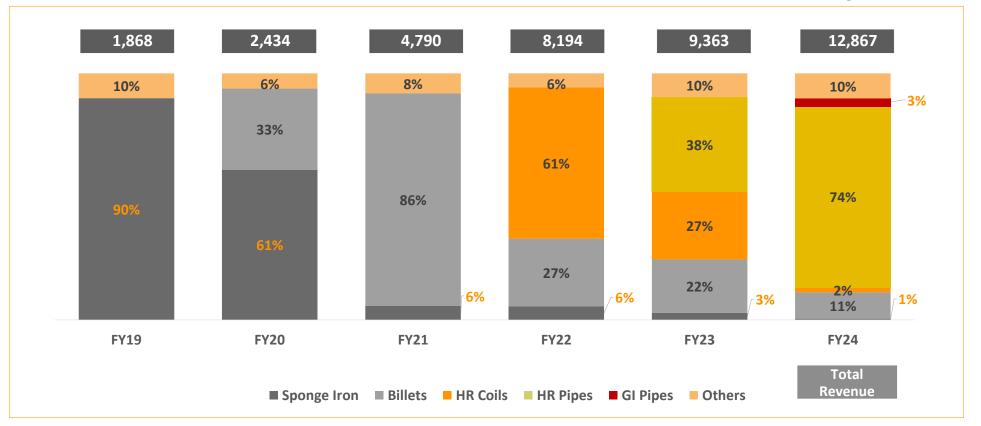
<sup>\*</sup>FY'24 numbers are based on provisional financials



#### **Our Journey**

#### **Growing Revenue Share from Pipes Segment**

#### **Figures in Rs Million**





#### **Pioneers in Steel Pipes & Structural Products**

- Leading manufacturer of Steel Pipes and Structural Tubes in India.
- Sole player with single-location backward integrated setup for manufacturing.
- Producing approximately 1 Million Metric Ton per annum (MMTPA) of high-quality steel products.
- Premium Product Portfolio: SS Coil, GI/GP Pipes & Tubes, ERW Pipes & Tubes, CR Coil, HR Coil, Blooms/Slabs, Sponge Iron & Captive Power.

6 Years
Of Excellence

1800+ Manpower 600+
Premium Dealers

#### **Certifications**















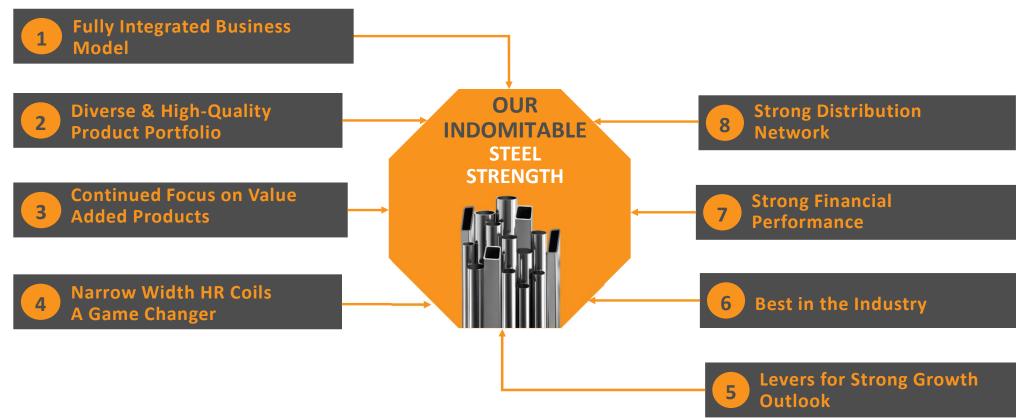




#### **Our Distinct Advantage**

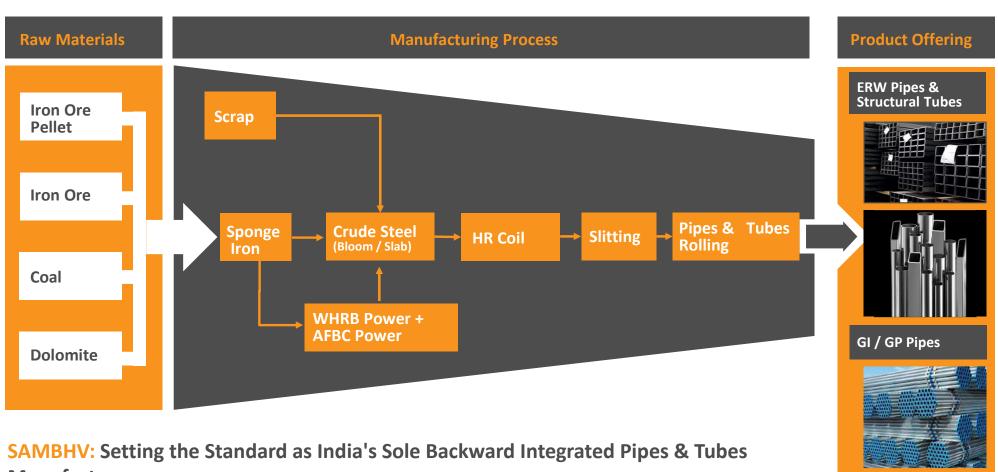
Why SAMBHV? 8 Solid Reasons







#### **Fully Integrated Business Funnel**



Manufacturer



# Manufacturing Facilities – Sarora Unit – 88.5 acres





# **Kutharel Unit – 27 acres**





### **Our Winning Product Portfolio**

**High-Quality at Competitive Prices** 



# SAVBHV

#### **Narrow Width HR Coils**

**Backbone Behind SAMBHV'S Value-Added Offerings** 

India's Pipe Manufacturing
Pioneer: Leveraging In-House
Narrow Width HR Coil

Precision Control: High-End Technology for Consistent Coil Thickness and Width



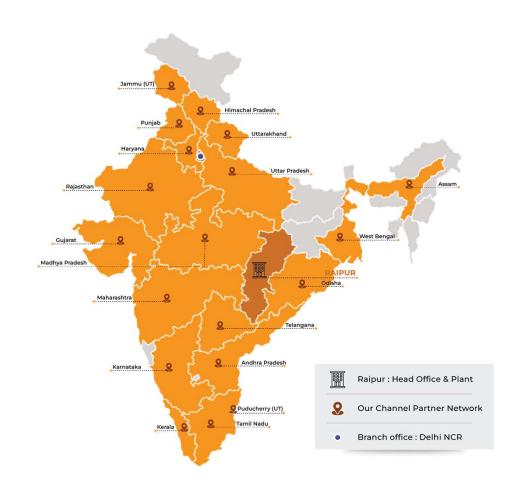
Proven Brand Acceptance: Strong Demonstrations in Recent Years

Niche Market Dominance: Specializing in Pipes from Narrow Width HR Coil (Up to 7 Inch Dia.)

Tailored Solutions: Customized Products for Your Unique Needs



#### **Nation Wide Distribution Network**







#### **Strategic Location Advantage**



#### **Iron Ore**

- Easy accessibility to NMDC Bacheli Mines, Chhattisgarh - Highest quality Iron Ore producer in India.
- DRCLO Grade Iron Ore Available only for Chhattisgarh based units



#### Coal

- Easy accessibility to Asia's largest Coal Mines.
- Located in Korba (around 300 kms from Raipur)

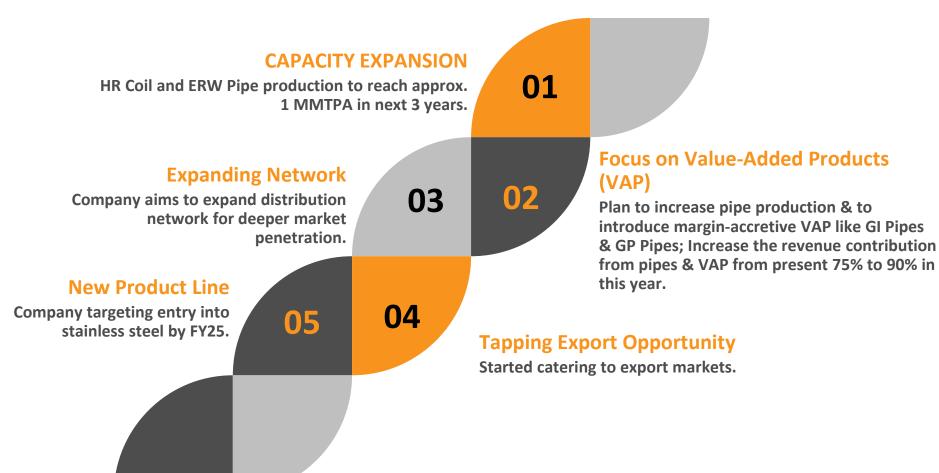


#### **Centrally Located & Logistic Hub**

- Extensive Availability: Trucks and trailers accessible nationwide, spanning from Jammu to Kanyakumari and Guwahati to Bhavnagar.
- Strategic Distribution Hub: Raipur, centrally located and the largest distribution center, serving neighboring states such as Orissa and Madhya Pradesh.



#### **Driving Factors for Robust Growth Prospects**



#### **FY24 Strategic Updates**





Enhanced HR Coil production from increased availability of Captive Slabs/Blooms and corresponding enhancement in Pipe production

Entire capex Plan will be completed by mid of FY25

Started Production of Galvanized Pipes (GI Pipes)



Q4FY24





4,000 3,500

3,000

2,500

2,000

1,500

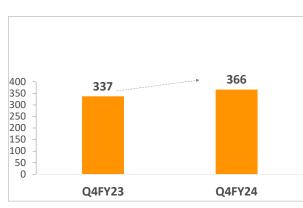
1,000

500

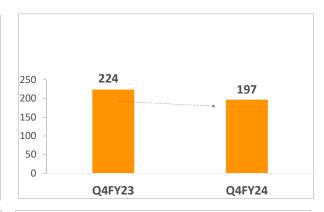
# **Annual Highlights**

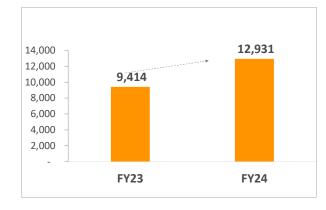
3,617 2,640

EBITDA (Rs. Mn)



PAT (Rs. Mn)





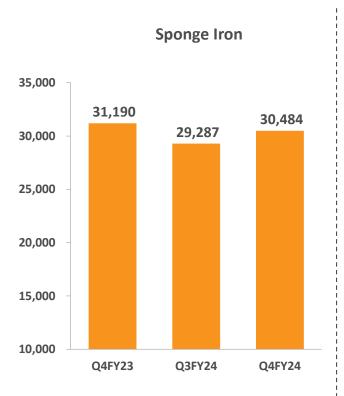
Q4FY23

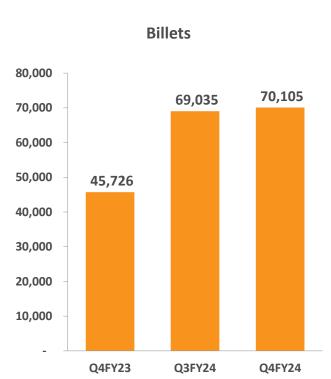


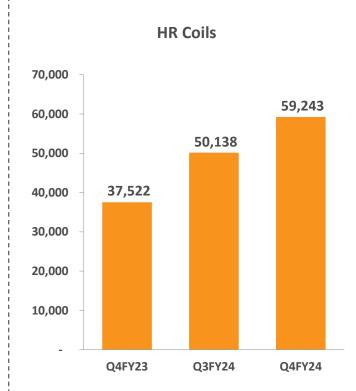


#### **Production Summary**







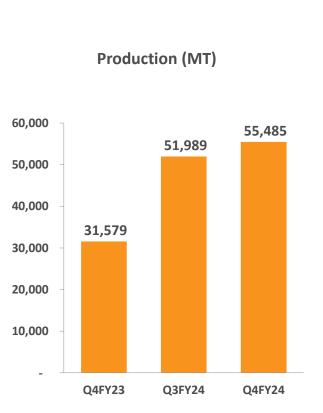


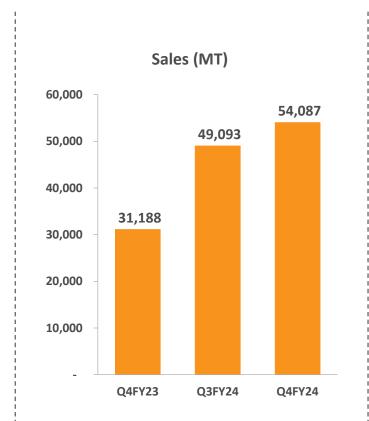
Note – Units in Metric Ton (MT)

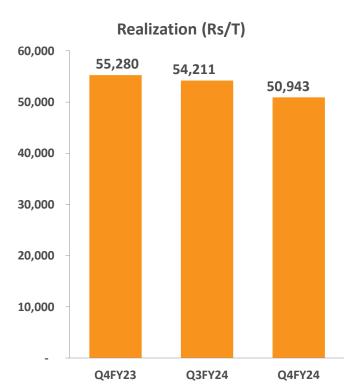
20

# **Operational Performance of Pipes**









Note – Units in Metric Ton (MT)



### Q4 & FY24 Income Statement

Particulars (Rs. Million)	Q4FY24 (PROV.)	Q4FY23	YoY	FY24	FY23	YoY
Net Revenue from Operations	3594	2631	37%	12867	9363	37%
Other Income	23	9	156%	63	52	22%
Revenue including Other Income	3617	2640	37%	12931	9414	37%
Cost of material consumed	2677	2033	32%	9543	7188	33%
Employee Benefits Expense	159	95	67%	505	368	37%
Other Expenses	414	174	138%	1247	661	89%
EBITDA	366	337	9%	1636	1198	37%
EBITDA Margin (%)	10%	13%		13%	13%	
Depreciation	86	41	110%	211	159	33%
Finance Cost	84	71	18%	303	217	39%
Exceptional Items	0	2	-100%	4	2	123%
Profit Before Tax (PBT)	197	224	-12%	1119	820	36%
PBT Margin (%)	5%	8%		9%	9%	
Tax Expense				293	217	35%
Profit After Tax (PAT)	197	224	-12%	826	603	37%
PAT Margin (%)	5%	8%		6%	6%	

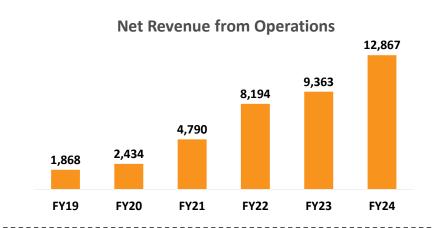


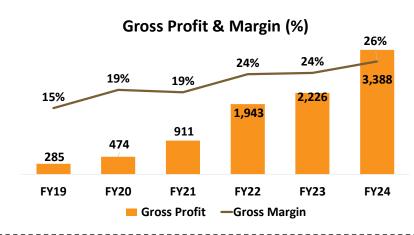
#### **FY24** Balance Sheet

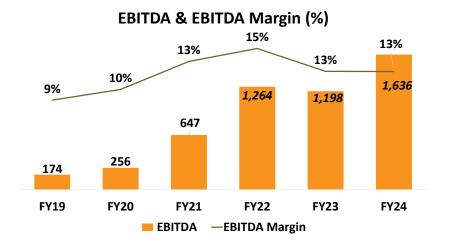
Particulars (Rs. Million)	FY24 (Prov.)	FY23	Particulars (Rs. Million)	FY24 (Prov.)	FY23
EQUITY AND LIABILITIES			ASSETS		
Equity			Non-Current Assets		
Share Capital	2,410	201			
Reserves and Surplus	2,031	1,910	Fixed Assets	2,934	2,918
Net Worth	4,441	2,111	Capital Work-In-Progress	2,310	215
Non-Current Liabilities			Loans	459	88
Long term Borrowings	1,829	1,696	Other Intangible Assets	1	1
Deferred Tax Liabilities	185	143			
Total Non-Current Liabilities	2,014	1,839	SubTotal-Non Current Assets	5,705	3,222
Current Liabilities			Current Assets		
Short Term Borrowings	885	974	Cash and Cash Equivalents	2	2
Trade Payables	729	189	Bank Balances 30		32
Other Current Liabilities	482	215	Inventories	1,480	1,414
Short Term Provisions	81	3	Trade Receivables	526	172
Total Current Liabilities	2,177	1,381	Short Term Loans and Advances	849	421
			Other Current Assets	41	68
Total Liabilites	4,191	3,220	Total Current Assets	2,927	2,110
Total Equity and Liabilities	8,632	5,331	Total Assets	8,632	5,331

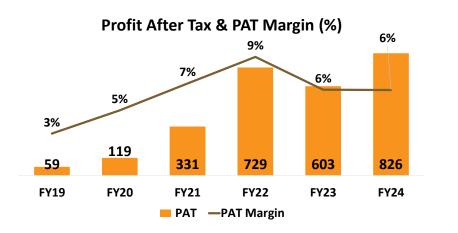
#### **Strong Financial Performance**





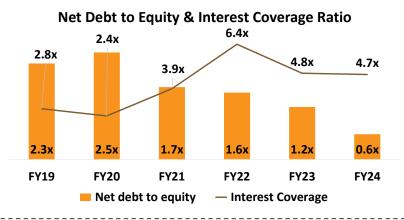




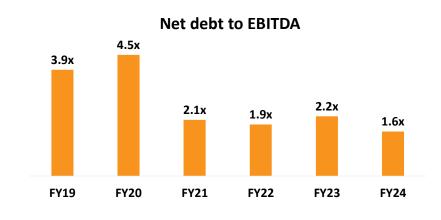


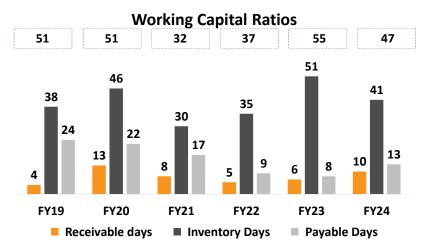


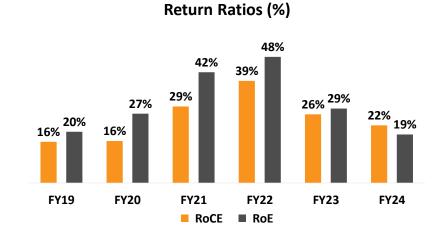














# **Detailed Brownfield Capex Plan**

	Capacity (In MTPA)		CAPEX (Rs. Mn)					
Product	Existing	Post Expansion	Total	Already Incurred (FY24)	Balance (FY25)	Current Status		
Brownfield CAPEX								
Sponge Iron	1,05,000	2,62,500	861	526	335	Expected Commissioning by Jul'24		
Bloom/Slab	3,17,400	3,60,000	321	166	155	Expected Commissioning by Oct'24		
HR Coil	3,50,000	4,50,000	238	180	58	Expected Commissioning by Oct'24		
ERW & GI Pipes	2,50,000	3,50,000	293	228	65	Commissioning done few payment to be made		
GP Pipes/SS Coil	-	1,00,000	545	276	269	Expected Commissioning by Oct'24		
Power	6MW WHRB 9MW AFBC	16 MW WHRB 9 MW AFBC	602	369	233	Expected Commissioning by Jul'24		
Cold Rolled Products	50,000	1,00,000	380	243	137	Expected Commissioning by Oct'24		
TOTAL			3240	1988	1252			

# **Sponge Iron Project Updates**



<u>Kiln</u>



Conveyor



**Girth Gear** 



**DSC & ABC** 



**Expected Completion: July-24** 

**Electrical & Instrumentation** 



**ESP & Chimney** 



# **Power Plant Project Updates**



#### **Project Overview**



**Air Cooled Condenser** 



**Turbine Building** 



**Boiler** 



Expected Completion : July-24

# **Steel Melting Shop (SMS) Project Updates**



**Furnace Building** 



**Continuous Casting Machine (CCM)** 



**Oxygen Plant** 



**Pollution Equipment** 



Expected Completion: Oct-24

# **GP Line Project Updates**



#### **Project Overview**



**Shed Side View** 



**Shed Inside View** 



**Major Equipment** 



Expected Completion : Oct-24

# **CRM - 2 Project Updates – Major Equipment**











Expected Completion:
Oct-24

# 





#### **Investor Relations Contact:**

Sana Kapoor Go India Advisors sana@GoIndiaAdvisors.com M:+91 81465 50469

Sheetal Khanduja Go India Advisors sheetal@GoIndiaAdvisors.com M:+91 97693 64166

#### **Company Contact:**

Anu Garg Sr. General Manager - F&A caanu@sambhv.com M:+91-9109954355

Mayank Agrawal General Manager - F&A camayank@sambhv.com +91-8821028208





# Let's Grow Together ©